



5050RGBW 0.5W R Series

RGBW 4-in-1 versatile package

The 5050RGBW R Series is a complementary portfolio of 4-in-1 package. With individual channel control, it make color tuning easier and deliver a wide variety of color option to the application.

	Features and Benefits	_	
_	RGBW 4-in-1 module	_	
	5.0mm x 5.0mmx 1.6mm		
	Individually control each channel		

Linear	
Wall Wash	

Primary Applications

Decorative

Part Number Nomenclature

Part numbers for 5050RGBW R series follow the convention below:

L 1 M C – **A A B B R C** 5 0 0 0 **D D**

Where:

- A A designates CCT (27=2700K,30=3000K,35=3500K,40=4000K,50=5000K,57=5700K,65=6500K)
- B B designates CRI (70=70CRI,80=80CRI,90=90CRI)
- C designates Product model (A=RGBW,B=RGBWW)
- D D D designates Lumileds internal code(0A1,0B1,0C1,etc.=shares the same base part)

Therefore, the following part number is used for the 5050RGBW R-series 2700K,80CRI LED:

L 1 M C - 27 80 R A 50000 B 1

Lumen Maintenance

Please contact your local Sales Representative or Lumileds Technical Solutions Manager for more information about the long-term performance of this product.

Environmental Compliance

Lumileds LLC is committed to providing environmentally friendly products to the solid-state lighting market. Lumileds 5050RGBW 0.2W R is compliant to the European Union directives on the restriction of hazardous substances in electronic equipment, namely the RoHS Directive 2011/65/EU and REACH Regulation (EC) 1907/2006. Lumileds LLC will not intentionally add the following restricted materials to its products: lead, mercury, cadmium, hexavalent chromium, polybrominated biphenyls (PBB) or polybrominated diphenyl ethers (PBDE).

Part Number List

Table1: Tested and binned at 25°C, If =60mA.

Product	CRI	ССТ	BIN
	80	2700	L1MC-2780RA50000B1
	80	3000	L1MC-3080RA50000B1
	80	3500	L1MC-3580RA50000B1
5050RGBW 0.5W R	80	4000	L1MC-4080RA50000B1
SUSURGEW U.SW R	80	5000	L1MC-5080RA50000B1
	80	5700	L1MC-5780RA50000B1
	80	6000	L1MC-6080RA50000B1
	80	6500	L1MC-6580RA50000B1

Notes for Table 1:

 Correlated color temperature at test conditions.
Luminous flux and CRI are based upon mounted package on highly reflective surface at Tj=25°C. Typical CRI is approximately 2 points higher than the minimum CRI specified, but this is not guaranteed. 3. Lumileds maintains a tolerance of ±2 on CRI,

Performance Characteristics

Table2: Tested and binned at 25°C, If =60mA.

	DOMIN	NANT WAVELE	ENGTH	OPTIC	CAL PERFORM	IANCE	FOF	RWARD VOLT	AGE
TYPE		(nm)		(mcd@RGB ; Im@white)		(Vf)			
	MINIMUM	TYPICAL	MAXIMUM	MINIMUM	TYPICAL	MAXIMUM	MINIMUM	TYPICAL	MAXIMUM
Red	620	623	630	2500	2750	3000	1.8	2.1	2.4
Green	520	525	530	5000	5500	6000	2.8	3.0	3.4
Blue	460	465	470	1000	1200	1300	2.8	3.0	3.4
White @2700K	-	-	-	19	20	21	2.8	3.0	3.4
White @3000K	-	-	-	19	20	21	2.8	3.0	3.4
White @3500K	_	_	_	19	20	21	2.8	3.0	3.4
White @4000K	-	_	_	21	22	23	2.8	3.0	3.4
White @5000K	_	_	_	21	22	23	2.8	3.0	3.4
White @5700K	_	_	_	21	22	23	2.8	3.0	3.4
White @6500K	_	_	_	21	22	23	2.8	3.0	3.4

Notes for Table 2:

Lumileds maintains a tolerance of ±1nm on dominant wavelength measurements.
Lumileds maintains a tolerance of ±7.5% on luminous flux measurements and ±6.5% on radiometric power measurements
Lumileds maintains a tolerance of ±0.1V on forward voltage measurements.

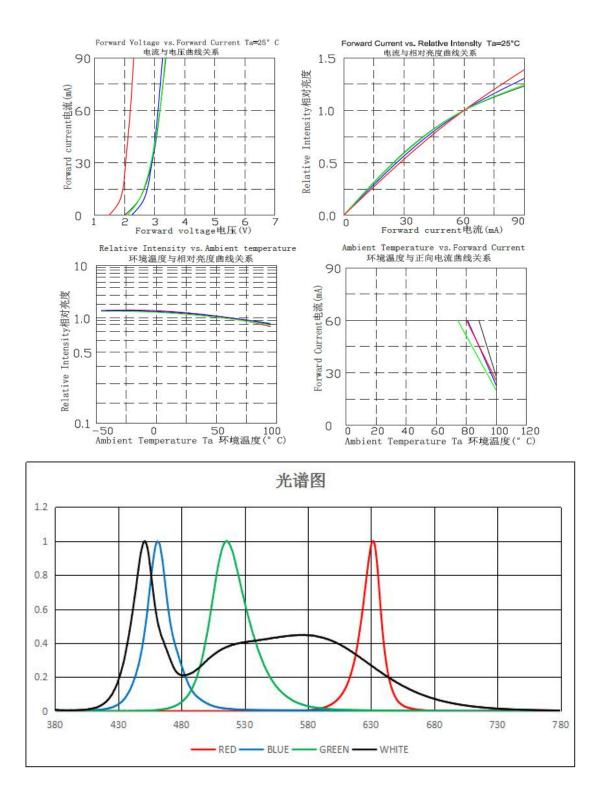
Absolute Maximum Ratings

Table 3

PARAMETER	RED	GREEN	BLUE	WHITE
DC Forward Current (mA)	65	65	65	65
Power dissipation (mW)	156	221	221	221
LED junction temperature (°C)	125			
ESD sensitivity (V)	2000			
LED storage temperature (°C)	-40 ~ 85			
LED operating temperature range (°C)	-40 ~ 85			
Soldering temperature (°C)	260			
Allowable reflow cycles	3			

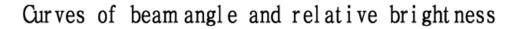
Notes for Table 3: 1. Proper current derating must be observed to maintain the junction temperature below the maximum allowable junction temperature. 2. At 0.01ms pulse on time test with a pulse period of 0.1ms.

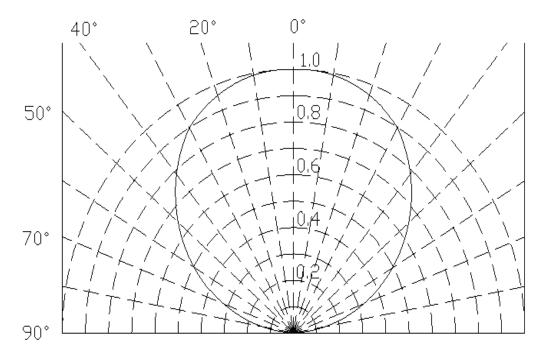
Typical optical characteristics curves



Typical optical characteristics curves 光电特性曲线

Spectrogram





Product Bin and Labeling Definitions

Decoding Product Bin Labeling

In the manufacturing of semiconductor products, there are variations in performance around the average values given in the technical datasheet. For this reason, Lumileds bins LED components for luminous flux or radiometric power, color point, peak wavelength or dominant wavelength, and forward voltage.

5050RGBW 0.2W R Series Cat code following the format below:

ABCD	-	Flux for R-G-B-W
EF GH JK LM	-	Color for R-G-B-W
N P Q R	_	Vf for R-G-B-W

Where:

A B C D

- designates luminous flux bin (example: R=500 to 900mcd, G=1600 to 2200mcd, B=300 to 700mcd, W=6 to10 lm)

EF GH JK LM

- designates color bin for white and dominant wavelength bins for RGB (example: 10=620 to 625nm, 20=520 to

525nm, 30=460 to 465nm, 27=2700k)

N P Q R

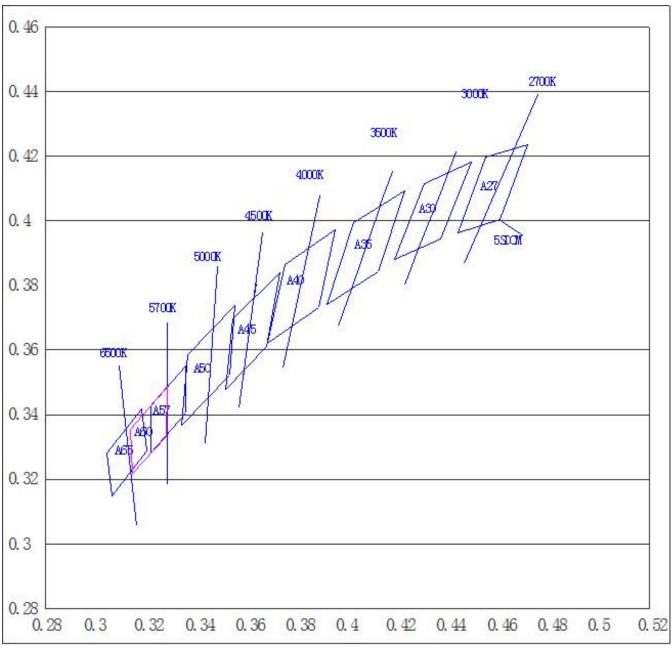
designates forward voltage bin (example: A=red 1.8 to 2.0V, E=green 2.8 to 3.0V, K=blue 2.8 to 3.0V,V=white 2.8 to 3.4V)

Luminous Flux Bins

Table4: Tested and binned at 25°C, If =60mA.

TYPE	BIN	OPTICAL PERFORMANCE ^[1] (Im@white ; mcd@RGB)		
ITPE	DIN	MINIMUM	MAXIMUM	
Red	A	2500	3000	
Green	В	5000	6000	
Blue	С	1000	1300	
White	D	19	23	
Notes for table 4:				

1. Lumileds maintains a tolerance of ±7.5% on luminous flux measurements and ±6.5% on radiometric power measurements



Color Bin Definitions

Bin Code	CIE_X	CIE_Y	CCT range(K)
	0.455	0.4197	
A 07 5	0.4438	0.3964	0500 0070
A27-5	0.4604	0.4005	2580-2870
_	0.4716	0.4237	
	0.4306	0.4116	
A30-5	0.4185	0.3879	2870-3220
A30-5	0.437	0.3945	2070-3220
-	0.4491	0.4182	
	0.4025	0.3994	
A35-5	0.3919	0.3742	3220-3705
A35-5	0.4121	0.3821	3220-3703
-	0.4228	0.4093	
	0.3751	0.3864	
A40-5	0.3684	0.3623	3705-4260
A40-5	0.3885	0.373	3705-4200
-	0.3951	0.3971	
	0.3578	0.3736	
A45-5	0.3462	0.3447	4260-4740
A43-3	0.3642	0.3577	4200-4740
-	0.3758	0.3864	
	0.3363	0.3585	
A50-5	0.3342	0.3367	4740-5300
A30-3	0.353	0.3521	4740-5500
-	0.3551	0.3739	
	0.3217	0.3428	
A57-5	0.3217	0.3281	5300-6050
	0.3357	0.3405	5500-0050
	0.3357	0.3553	
	0.3137	0.3353	
A60-5	0.3146	0.3217	5700-6500
	0.3278	0.3332	3700-0300
	0.3284	0.3487	

A65-5	0.3045	0.328	
	0.3064	0.3147	6060-7035
	0.3201	0.3288	
	0.3183	0.3417	

Notes for table 5:

1. Lumileds maintains a tolerance of ± 0.005 on x and y coordinates in the CIE 1931 color space.

Dominant Wavelength Bins

Table6: Tested and binned at 25°C, If =60mA.

TYPE	BIN	DOMINANT WAVELENGTH (nm)		
ITPE		MINIMUM	MAXIMUM	
Red	R1	620	625	
neu	R2	625	630	
Green	G1	520	525	
Green	G2	525	530	
Blue	B1	460	465	
Diue	B2	465	470	

Notes for table 6

1. Lumileds maintains a tolerance of ±1nm on dominant wavelength measurements.

Forward Voltage Bins

Table7: Tested and binned at 25°C, If =60mA.

TYPE	BIN	LUMINOUS FLUX ^[1] (I	m@white ; mcd@RGB)
ITFE		MINIMUM	MAXIMUM
	RA	1.8	2.0
Red	RB	2.0	2.2
	RC	2.2	2.4
	GA	2.8	3.0
Green	GB	3.0	3.2
	GC	3.2	3.4
	BA	2.8	3.0
Blue	BB	3.0	3.2
	BC	3.2	3.4
White	WV	2.8	3.4

Notes for table 7

1. Lumileds maintains a tolerance of ±0.1V on forward voltage measurements.

Mechanical Dimensions

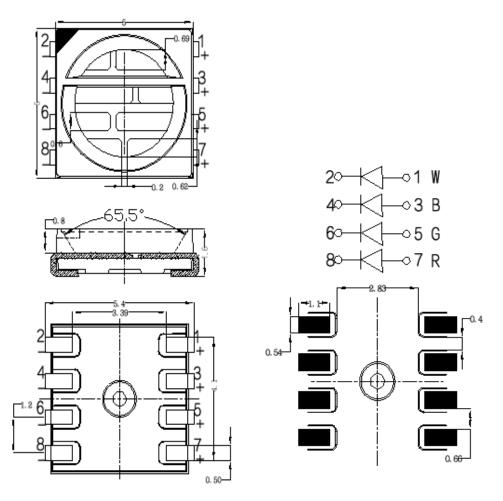


Figure. Mechanical dimensions for 5050RGBW 0.5W R

Notes: 1. Drawings are not to scale.

2. All dimensions are in millimeters.

Reflow Soldering Guidelines

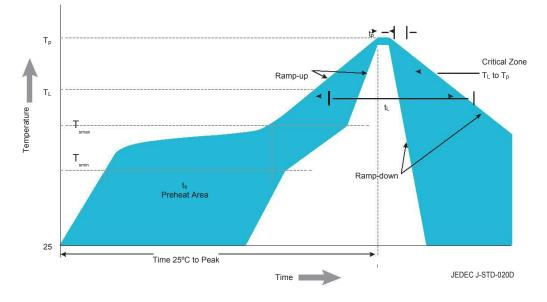


Figure. Visualization of the acceptable reflow temperature profile as specified in Table 8.

Table 8. Reflow profile characteristics for 5050RGBW 0.5W R Series

Profile Feature	Lead Free Assembly	
Preheat Minimum Temperature (Tsmin)	150°C	
Preheat Maximum Temperature (Tsmax)	200°C	
Preheat Time (tsmin to tsmax)	60 to 120 seconds	
Ramp–Up Rate (TL to Tp)	3°C / second maximum	
Liquidus Temperature (TL)	217°C	
Time Maintained Above Temperature TL (tL)	60 to 150 seconds	
Peak / Classification Temperature (Tp)	260°C	
Time Within 5°C of Peak Temperature (tp)	20 to 40 seconds	
Ramp-Down Rate (Tp to TL)	6°C / second maximum	
Time 25°C to Peak Temperature	8 minutes maximum	

About Lumileds

Companies developing automotive, mobile, IoT and illumination lighting applications need a partner who can collaborate with them to push the boundaries of light. With over 100 years of inventions and industry firsts, Lumileds is a global lighting solutions company that helps customers around the world deliver differentiated solutions to gain and maintain a competitive edge. As the inventor of Xenon technology, a pioneer in halogen lighting and the leader in high performance LEDs, Lumileds builds innovation, quality and reliability into its technology, products and every customer engagement. Together with its customers, Lumileds is making the world better, safer, more beautiful—with light.

To learn more about our lighting solutions, visit lumileds.com.